

FGIS Financial Overview

Grain Inspection Advisory Committee May 2021

Denise Ruggles FGIS Executive Program Analyst



Overview

- FY 2021 Second Quarter Financial Posting <u>https://www.ams.usda.gov/reports/fgis-financial-data</u>
- User Fees Revenue and Obligations by Account with April 2021 Status of Funds Plans
- Fee Reviews and Federal Registers

Fiscal Year 2021 Second Quarter

	\$20,187,250	\$22,641,455 ²	-\$2,454,206	#5 552 63 0			
Inspection & Weighing Official Agencies	\$20,187,250	\$22,641,455 ²	-\$2 454 206	#7 5 5 3 3 3			
Official Agencies		1	$\psi_{2}, 10, 1, 200$	\$7,553,338			
8	\$474,736	\$889,955	-\$415,219	\$1,310,523			
Agricultural Marketing Act							
Rice	\$1,418,116	\$2,935,852	-\$1,517,735	\$6,073,323			
Commodities	\$1,126,112	\$498,814 2	\$627,298	\$123,743			
Fiscal Year 2021 Total	\$23,206,214	\$26,966,076	-\$3,759,862	\$15,060,927			

²Obligations reimbursed with CARES Act funding.

Note: This is a cumulative fiscal year report with a starting date of October 1 through the reported quarter.

Fiscal Year 2021 Second Quarter

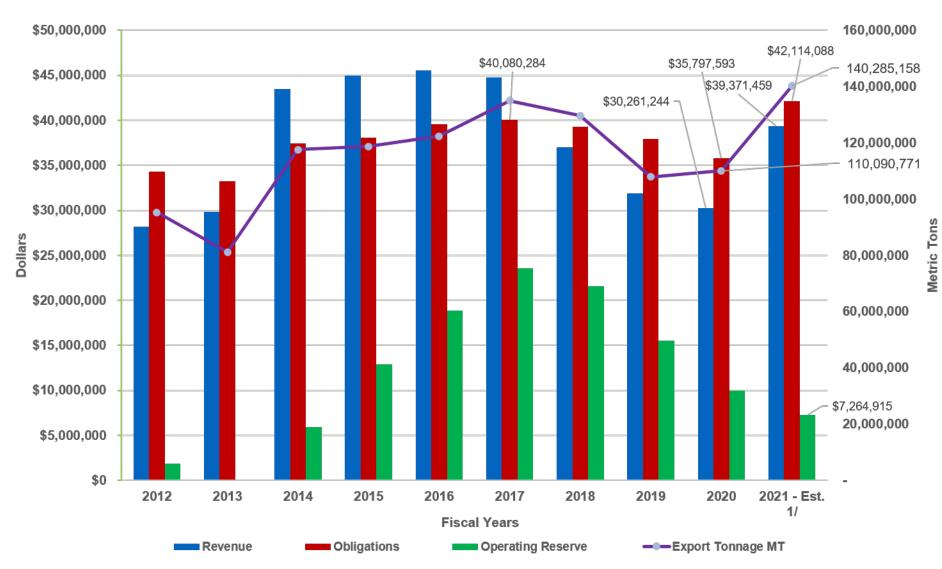
Inspection & Weighing Program							
	Revenue	Operating Expense ¹	Earnings / Loss	Metric Tons			
National	\$3,766,661	\$4,813,975	-\$1,047,314	75,896,813			
Field Offices							
Portland Field Office	\$271.387	\$381,724	-\$110,338	2,448,449			
Toledo Field Office	\$99,267	\$88,568	\$10,699	795,147			
New Orleans Field Office	\$1,353,231	\$538,150	\$815,081	38,040,642			
League City Field Office	\$563,545	\$234,562	\$328,983	6,266,862			
Export Hourly & Inspection Fees	\$13,524,968	\$15,756,121	-\$2,231,153	n/a			
Non-Export Hourly & Inspection Fees ²	\$608,192	\$828,357	-\$220,164	n/a			
Program Total	\$20,187,250	\$22,641,455	-\$2,454,206	n/a			

¹Obligations contain some full year obligations to support the program during fiscal year 2021 (such as rent, communications, utilities, and annual maintenance contracts).

²Includes revenue and operating expenses for domestic field offices, scale testing programs, registration program, and Technology & Science Division.

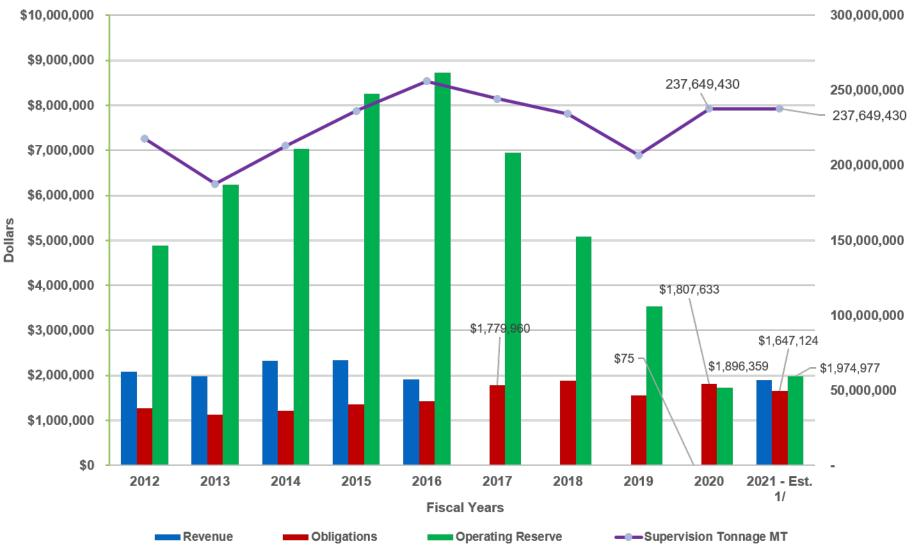
Agricultural Marketing Service

Historical Graph of Inspection and Weighing Account



Agricultural Marketing Service

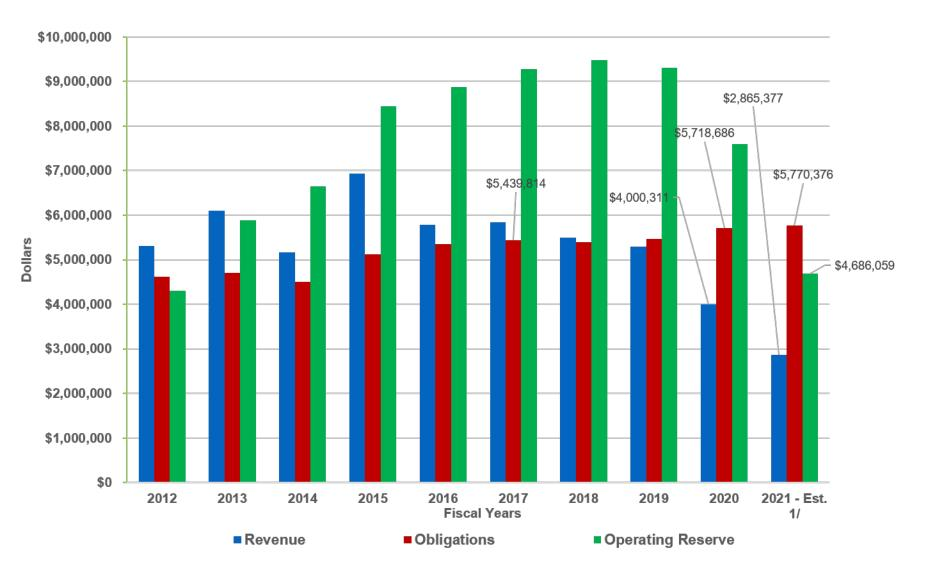
Historical Graph - Supervision of OAs Account



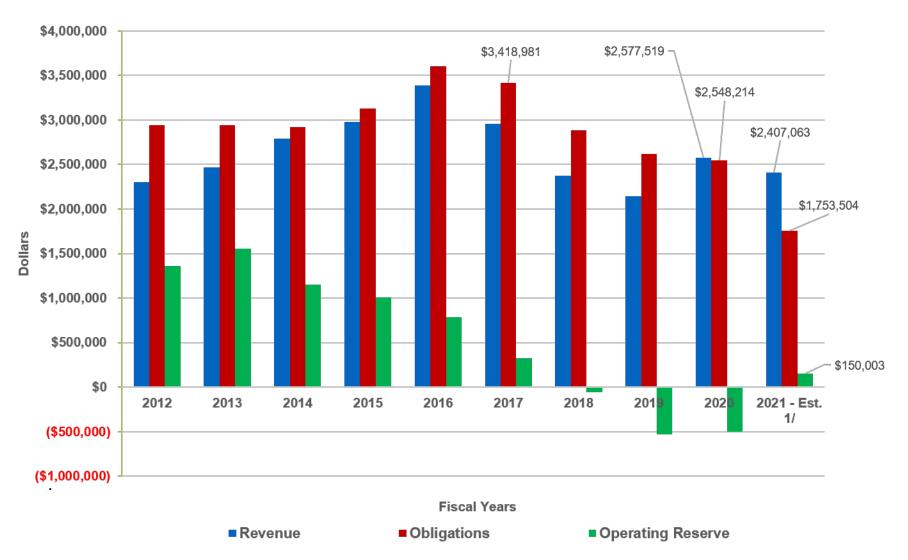
Metric Tons

Agricultural Marketing Service

Historical Graph - Rice Inspection Account



Historical Graph - Commodity Inspection Account



Fee Reviews

Grain Inspection & Weighing Fees – 86 FR 1475 dated 01/08/2021, published a 5% grain fees increase notice for Grain Fees for Official Inspection and Weighing Services Under the United States Grain Standards Act (USGSA) that were effective on January 1, 2021. In accordance with Section 800.71(c) FGIS needs to perform a periodic review [sometimes referred to "right sizing the fees"] and adjust all fees as necessary to ensure they reflect the true cost of providing official service. This is sometimes referred to "right sizing the fees".

Grain Supervision Fees – 86 FR 12119 dated 03/02/2021, published the proposed rule to implement a standardized formula model for supervision fees and remove and consolidate other fees. The final rule is in clearance.

Rice Inspection Fees - 85 FR 5299 dated 01/30/2020, published a 20% reduction in rice fees effective 01/01/2020; with another 20% reduction for 10/01/2020. AMS published notification of FY2022 fees effective 10/01/2021 in Federal Register 86 FR 20476.

Commodity Inspection Fees - FGIS is drafting a new work plan to adjust the commodity fees to cover costs and is implement cost saving measures where possible.

FGIS is also reviewing the percentage assessed to AMA Cooperators for program oversight to ensure the appropriate fees are assessed.